## GREENLINE | 48 FLY

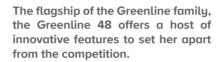
DISCOVER A NEW LEVEL OF COMFORT





7

Traditional side anchor or optional bow anchor



Designed for long-range cruising, with a new interior design, 3<sup>rd</sup> Generation Hybrid system, luxurious flybridge, hydraulic platform, utility compartment and much more, the Greenline 48 is designed to go the distance.






Hydraulic bathing platform















360° panoramic view in the salon



Flybridge with U-shaped settee and sun lounge





Wetbar with barbecue, icemaker and fridge

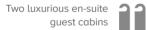






Wider and larger owner's cabin







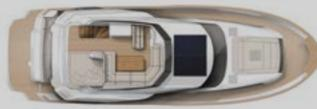
















## LOWER DECK B\*




\*Optional skipper cabin for both version of lower deck (A and B)













eco-performance

Wider and larger

owner's cabin













Sheltered sidedecks



Flybridge with U-shaped settee, sun lounge and wetbar with



Open galley



\* Displacements are calculated with 50% fuel and water plus liferaft but with no optional equipment or other gear fitted.

\*\*\* Maximum speeds will vary depending on cleanliness of hull, condition of stern gear, craft load, water and air temperatures, sea conditions and other factors. Speed estimates are therefore given in good faith but without any warranty or liability on the part of SVP Yachts. For more information and detailed standard specifications please contact your local dealer.

**TECHNICAL SPECIFICATIONS** 

For more details, please check our online configurator at

and much more.

Hull overall

Draft empty

Max. Berths

Diesel tank

Water tank

2 x 220 hp

2 x 320 hp

2 x 380 hp

2 x 480 hp

Black water tank

Diesel engines max speed\*

Diesel max range @ 7kts

Electric sailing range

Solar panels

CE cat. Design

H-Drive Battery capacity optional

Battery capacity standard (AGM) 12V

\*\* Depending on selected equipment and propulsion.

Cabins

Beam

Length overall

www.greenlinehybrid.com

**Standard Dimensions** 

Bridge clearance min.

Displacement empty

Toilets/washrooms

All Greenline Yachts come ready for you to enjoy. Greenline High Standard Package includes solar roof, 7,2 kWh service battery, 3kW inverter to ensure 230/110V AC power onboard at all times, electric anchor windlass, bow thruster

49'2"

47'2"

15'8"

13'45"

3'01"

396 gal

174 gal

2x21 gal

14,99 m 14,37 m

4,80 m

0,98 m

1.500 l

660 l

2x80 l

16 kts

20 kts

25 kts

29 kts

900 Nm

2x14 kW 2x10 kW 6.5 kts 5 kts

up to 30 Nm

40 or 80 kWh

7,2 kWh

J&J Design

600 W (+ 1,2 kW TT)

3 (opt. 4 skip)

6 + 2 salon + 1

3 (opt. 4skip)

4,10 m

13.800 kg appr. 30.423 lbs







Separate owner's toilet and shower



Traditional side anchor Cockpit storage



230/120V AC

power at all times

Solar panels as standard




# GL 48 FLY





FLYBRIDGE



### MAIN DECK



LOWER DECK A\*











shade on foredeck





360° panoramic view in the salon flybridge



under salon